

Ranks 8 in FT Global MFin Ranking
Top 1 among Asian Business Schools for
the fourth consecutive year





GUANGHUA SCHOOL OF MANAGEMENT PEKING UNIVERSITY EMPLOYMENT REPORT 2015

Contents

01

Guanghua School of Management Overview Guanghua Career Development Center Overview

02

Profile of 2015 Undergraduate Profile of 2016 Undergraduate

03

Profile of 2015 Master of Finance Profile of 2016 Master of Finance

04

Profile of 2015 Specialized Master Profile of 2016 Specialized Master

05

Profile of 2015 Ph.D. Profile of 2016 Ph.D.

06

Profile of 2015 MBA

07

Profile of 2016 Chinese MBA
Profile of 2016 International MBA

08

Recruiting Partners

09

2015-2016 Recruitment Calendar Recruitment Schedule



Peking University is the most renowned university in China. Ever since the launch of its Business Subject in 1902, Peking University has played a critical role in preparing business talents for China's economic and social advancement. As a leading business school in China, Guanghua School of Management at Peking University shoulders the mission of advancing management knowledge and developing business leaders for China and the global society.

Guanghua School of Management Overview

Programs offered at Guanghua

| Program | Year | Major (Concentration) | Average No. of Graduates |
|-------------------|------|---|-----------------------------|
| 3 | | Finance, Financial Economics, Accounting and Marketing | 172 |
| Master of Finance | | Finance | 81 |
| Graduate Program | 2-5 | Management), Accounting, Statistics, Management Science and Engineerin | 81 |
| Full-time MBA | 2 | Entrepreneurship, Financial Management, Decision and Information Management, Accounting, Human Resources & Organizational | 90 |
| Part-time MBA | | Management, Marketing, Strategic Management | 404 |

The Career Development Center (CDC) is responsible for providing career advice, planning, training and job placement services to students. CDC is committed to helping GSM students, including MBA, undergraduate, masters, and doctoral students, to achieve career goals that are challenging yet attainable. It provides specialized, individual and systematic training in relevant skills, including CV-writing, interview techniques, analytical skills, self-management, time-management etc., so as to enhance students' professionalism and overall competitiveness in the job market.

CDC takes full advantage of the University and its own social resources to establish a firm connection between students and the corporate world. Through its constantly updated student/employer databases, it keeps potential employers and employees informed of the latest developments. Moreover, CDC cooperates with businesses to provide a diverse and exciting range of on-campus activities that are well-suited to students' personal specialization and professional preferences, regularly inviting experts and HR managers from different industries to the school, and organizing company visits for students to take part in. CDC is also dedicated to assisting its corporate partners to recruit at campus and increase corporate visibility. It functions as liaison to students and recruiters in a way to facilitate careers.

Career Services

| Career Planning Courses | • | Job Posting |
|-------------------------------|---|--|
| Self Assessment | • | Resume Book |
| One-on-One Career Counseling | • | Graduate Career Report |
| Mock Interview | • | Official Reference for Full-time or Internship |
| Industry Orientation | • | Job Fair |
| Company Visit | • | Recruitment Talks |
| CEO Forum | • | Career Advisor |
| Professional Ethics Education | • | Join "Student Intern Base" |
| Experience Sharing | • | Recruit Alumni |

for studentfor recruiter

Guanghua Career Development Center Overview



Profile of Undergraduate

| | Seeking Employment | Enrolled in Chinese Graduate School | Enrolled in Oversea Graduate School | Start Own Business | Other | Total |
|------------|--------------------|--|--|-----------------------|-------|--------|
| Number | 64 | 47 | 52 | 1 | 8 | 172 |
| Percentage | 37.2% | 27.3% | 30.2% | 0.6% | 4.7% | 100.0% |

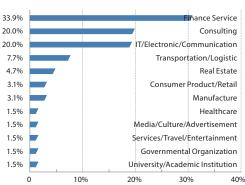
Annual Compensation (Currency Unit: RMB)

| Range | ≤100,000 | 100,001-200,000 | 200,001-300,000 | 300,001-500,000 | >500,000 |
|------------|----------|-----------------|-----------------|-----------------|----------|
| Percentage | 20.6% | 52.4% | 14.3% | 7.9% | 4.8% |

• Employment by Corporate Ownership •



• Employment by Industry •




• Employment in Financial Services •



• Employment by Function •



• Employment by Location •



2016

Profile of Undergraduate

| Total Enrollment | Finance | Financial Economics | Accounting | Marketing |
|------------------|---------|---------------------|------------|-----------|
| 219 | 125 | 19 | 43 | 32 |

| | Seeking Employment | Start Own Business | Other | Total |
|------------|--------------------|--------------------|-------|--------|
| Number | 77 | 2 | 2 | 81 |
| Percentage | 95.0% | 2.5% | 2.5% | 100.0% |



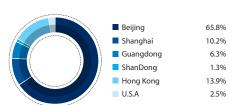
Annual Compensation (Currency Unit: RMB)

| Range | ≤100,000 | 100,001-200,000 | 200,001-300,000 | 300,001-500,000 | >500,000 |
|------------|----------|-----------------|-----------------|-----------------|----------|
| Percentage | 22.2% | 43.1% | 11.1% | 11.1% | 12.5% |

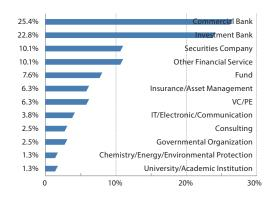
• Employment by Corporate Ownership •



• Employment by Location •



• Employment by Industry •



• Employment by Function •





| Total Enrollment | | | | |
|------------------|----|--|--|--|
| | 87 | | | |





| | Seeking Employment | Enrolled in Oversea Graduate School | Start Own Business | Other | Enrolled in Chinese Graduate School | Total |
|------------|--------------------|--|-----------------------|-------|--|--------|
| Number | 25 | 4 | 1 | 3 | 13 | 46 |
| Percentage | 54.3% | 8.7% | 2.2% | 6.5% | 28.3% | 100.0% |

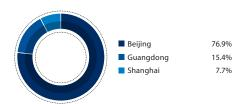
Annual Compensation (Currency Unit: RMB)

| Lowest | Highest | Average | Median |
|---------|----------|----------|----------|
| ¥70,000 | ¥350,000 | ¥171,040 | ¥150,000 |

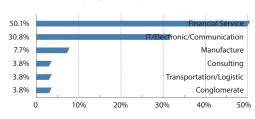
Employment by Corporate Ownership *



• Employment by Location •



• Employment by Location •



• Employment by Function •





Profile of Specialized Master

| Total Enrollment | Economics | Accounting | Strategic Management | Business Statistics |
|------------------|-----------|------------|----------------------|----------------------------|
| 39 | 17 | 10 | 9 | 3 |

| | Employed upon graduate | Other | Total |
|------------|------------------------|-------|-------|
| Number | 32 | 3 | 35 |
| Percentage | 91.4% | 8.6% | 100% |




Annual Compensation (Currency Unit: RMB)

| Lowest | Highest | Average | Median |
|---------|----------|----------|----------|
| ¥24,000 | ¥400,000 | ¥154,714 | ¥125,000 |

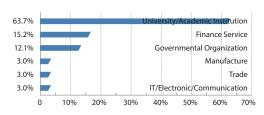
• Employment by Corporate Ownership •







• Employment by Industry •



• Employment by Function •





| Total Enrollment | |
|------------------|-------|
| 47 | Profi |





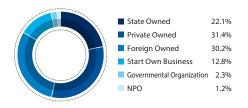
Profile of MBA

Annual Compensation (Currency Unit: RMB)

| Number | ≤100,000 | 100,001-200,000 | 200,001-300,000 | 300,001-500,000 | >500,000 |
|--------|----------|-----------------|-----------------|-----------------|----------|
| 90 | 3.8% | 22.8% | 24.1% | 29.1% | 20.3% |

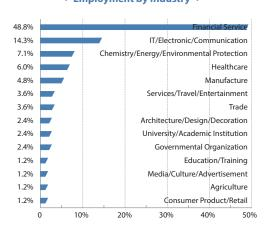
(Including 31 international students)

Employment by Corporate Ownership





• Employment by Industry •



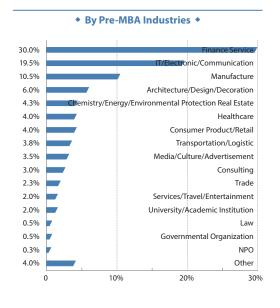
• Employment by Function •

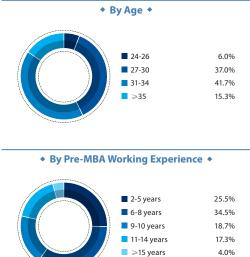




| Total Enrollment of Full-time MBA | Chinese MBA | International MBA |
|-----------------------------------|-------------|-------------------|
| 118 | 97 | 21 |

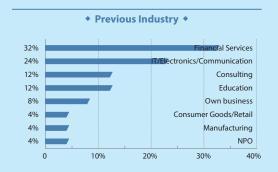






| Average age | Average years of work experience | Average GMAT score |
|-------------|----------------------------------|--------------------|
| 30 | 5 | 650 |









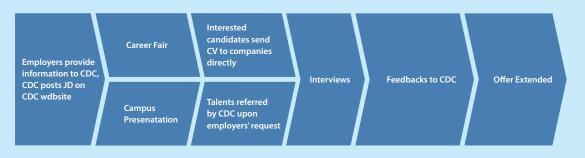
Recruiting Partners

| Other Financial Service | Fund&Asset Management Securities Insurance | Auditing and Accounting Firm Consulting | IT Telecommunication | Manufacture/Chemistry n Chemistry/Energy/Environmental Protection | Consumer Product/Retail Health Care/Pharmacy |
|---|--|---|-------------------------|--|---|
| | Insurance | | | | |
| Agricultural Bank of China | | | Internet | Trade | Real Estate |
| | Anbang Asset | Accenture | Amazon | CRRC Corporation | APP-China |
| Ares Management | Anbang Insurance Group | Adfaith | China Electronics | 3M | Bayer |
| Bank of China | BOC International (China) Limited | Allpku | China Mobile | ABB | BCIA |
| Bank of China (Hong Kong) | Bosera Funds | Analysys International | China Telecom | Air Product | Beijing Capital Land |
| Bank of Communications | CCB Fund | Aon Hewitt | Cisco | Alstom | Beijing Tobacco |
| Bank of Harbin | CDH Investment | ATKearney | CNC | BMW | Caijing |
| Barclays Capital | China AMC | Bain & Company | EMC | BYD | Capital Land |
| Bloomberg | China Cinda Asset Management | BDA China Limited | Google | Cargill | Carrefour |
| China Citic Bank | China Galaxy Securities | Boston Consulting Group | HP | China Aluminum Corporation | China Communications Construction Company |
| China Construction Bank | China Life | Capgemini | Huawei | China General Nuclear Power Corporation | China Fortune Land Development |
| China Development Bank | China Merchants Securities | Deloitte | Infosys | China Minmetals Corporation | China Resources |
| China Financial Futures Exchange | China Property Reinsurance Co,. Ltd | Ernst & Young | Intel | China National Offshore Oil Corporation | China Universal Leasing |
| China Insurance Regulatory Commission | China Reasset Management Company | Hay Group | Lenovo | China National Petroleum Corporation | CIMC |
| China Merchants Bank | China Securities | Hejun Consulting | LinkedIn | China North Industries Corp. | COFCO |
| China Merchants Finance Holding | China Southern Fund | IBM | Microsoft | China Petrochemical Corporation | COSCO |
| China Minsheng Bank | CITIC Securities | KPMG | Motorola | China State Construction Engineering Corporation | Country Garden |
| China National Investment & Guaranty Corporation | Credit Suisse Founder Securities | L.E.K. | Netease | Daimler | Danone |
| China Orient Asset Management Corporation | Dacheng Fund | McKinsey | Oracle | Eaton | Evergrande Group |
| Citibank | E Fund Management | Mercer | Philips | Elion China | Fung Group |
| CITIC Trust | Everbright Securities | Nielsen | Samsung | Emerson | Hilti Japan |
| Credit Suisse | Founder Securities | Oliver Wyman | SK | ENN | HNA |
| CreditEase | Government of Singapore Investment Corp | PwC | Sohu | Exxon Mobil | Johnson & Johnson |
| Deutsche Bank | Guotai Junan Securities | Roland Berger | Yahoo | Fluke | L'Oréal |
| Everbright Bank | Harvest Fund | Siemens Management Consulting | ZET | General Electric | LVMH |
| • | Hina Group | Towers Watson | | Geo-Jade Petroleum Coporation | Mars |
| Faw Auto Finance Co.,Ltd. | Hony Capital | | | Honeywell | McDonald's |
| Goldman Sachs | Huarong Securities | | | HuaDa Chem | Nestlé |
| HSBC | ICBC Credit Suisse Asset Management | | | Hyundai | Novartis |
| | ICBC International RongTong Capital | | | Mercedes-Benz | Novo Nordisk |
| Industrial Bank of Korea | Industrial Securities | | | Michelin | Olympus |
| J.P.Morgan | JD Capital | | | New Hope Group | P&G |
| Kasikorn Bank | Legend Capital | | | Sany | Pepsi |
| Macquarie | New China Life Insurance Company | | | Schneider Electric | Pfizer |
| Magnetar | Penghua Fund | | | Shell | Poly Real Estate Group |
| Man Group | PICC | | | Sinochem Group | PowerChina Real Estate Group |
| Morgan Stanley | Pingan Insurance | | | Sinohydro Group | Swire |
| | Pingan Securities | | | Sinosteel | Thomson Reuters |
| | Qilu Securities | | | State Grid | Unilever |
| | Shanghai Stock Exchange | | | Tata Group | Vanke |
| - | Shining Capital | | | Volvo | Walmart |
| | Sinosafe Assets | | | | Xian-Janssen |
| | Sinosure | | | | |
| | SWS Research | | | | |
| | Taikang Community | | | | |
| | WI Harper Group | | | | |
| | Yinhua Fund | | | | |
| State-owned Assets Supervision and Administration Cor | | Municipality | | | |
| Sumitomo Mitsui Banking Corporation | | ·-F=/ | | | |
| Taikang Asset Management | | | | | |
| | | | | | |
| ICHIQUEN HUIUHUU | | | | | |
| Temasek Holdings UBS | | | | | |

Fall Semester 四 Spring Semester 四五 $\frac{\dot{5}}{31}$ $\frac{24}{31}$ 25 26 27 28 29 30 G 22/29 23 24 25 26 27 28 MBA New Student Orientation Semester II begins 2 3 4 5 1 2 3 4 5 6 New Student Registration On/off 2016 Summer Intern hiring 05 10 11 8 9 10 11 12 13 On/off Campus 2016 Full-time Hiring 7 8 9 12 13 Career Planning Series Mar. 14 New Academic Year Begins 14 15 16 17 18 19 20 Opening Ceremony for Industry Week 14 15 16 17 18 19 20 27 Mid Autumn Holiday 22 23 24 25 26 27 Career Planning Series 21 22 23 24 25 26 27 28 29 30 31 Resume Book Making 28 29 30 Resume Book is Available (for 2016 summer intern) 01-07 National Day Holiday 1 2 3 2 1 On/off Campus 2016 Full-time Hiring 8 10 11 4 8 9 12 | 13 | 14 | 15 | 16 | 17 | 18 Apr. Company/Industry Insight On/off Campus 2016 Full-time Hiring 11 12 13 14 15 16 17 Career Planning Series 19 20 21 22 23 24 25 19 21 22 23 24 Industry Week 20 26 27 28 29 30 31 25 26 27 28 29 30 Company/ Industry Insight and Career Planning Series On/off Campus Summer Intern 2016 Hiring Begins 3 4 5 6 2 4 5 6 Job Fair 10 11 12 13 14 15 Peking University Anniversary 9 10 11 12 13 14 15 16 17 18 19 20 21 22 19 20 21 22 On/off Campus 2016 Full-time Hiring Industry Week 16 17 18 26 27 28 29 23 24 25 26 27 28 29 25 Company/Industry Insight On/off 2016 Summer Intern Hiring 23 24 Career Planning Series 30 Company/Industry Insight Series 30 31 On/off Campus 2016 Full-time Hiring 4 5 Summer Intern Interview 2 3 4 5 12 7 9 10 11 12 8 9 10 11 13 6 8 Company/Industry Insight 15 16 17 19 Jun. 13 14 15 16 17 18 19 14 18 20 Career Planning Series 13 Final Exam period 21 22 23 24 25 26 27 20 21 22 23 24 25 26 The Earliest Date for Fulltime Offer Sign-on 28 29 30 31 27 28 29 30 Summer Vacation/ Summer Intern Begins 2 01 New Year Holiday 9 10 Final Exam Period 7 8 8 9 10 04 5 6 05-06 Commencement 5 6 7 Jan. 11 12 13 14 15 16 17 ∄ 11 12 13 14 15 16 17 19 20 21 22 23 20 21 22 23 24 18 Winter Vacation/Winter Internship Begins 18 24 19 25 26 27 28 29 25 | 26 | 27 | 28 | 29 | <mark>30 | 31</mark>

2015-2016 Recruitment Calendar

- All dates are subject to change.
- All the holiday arrangement in 2016 to be determined by the State Council's notice.
- Please vist: cdc.gsm.pku.edu.cn for the most updated.



Recruitment Schedule

因思想 而光华

Contact Us

Career Development Center

| Janet WANG | Cecelia SHUI | Jieying WU | Ying WU |
|----------------------------|--|---|---|
| Director | Deputy Director | Manager, Undergraduate | Manager, Recruiter Relations |
| | MBA Program | Postgraduate Program | |
| 86-10-62747109 | 86-10-62747106 | 86-10-62747105 | 86-10-62747108 |
| wangdx@gsm.pku.edu.cn | shuiqian@gsm.pku.edu.cn | wujy@gsm.pku.edu.cn | ywu@gsm.pku.edu.cn |
| ••••• | | | ······································ |
| Mei LIANG | Zoe ZHAO | Yidi ZHANG | Xiaoxuan WANG |
| Mei LIANG Counselor | Zoe ZHAO Manager, IMBA Program | Yidi ZHANG Assitant, Undergraduate | Xiaoxuan WANG Operation Assistant |
| | | | 711407144111111111111111111111111111111 |
| | | Assitant, Undergraduate | 711407144111111111111111111111111111111 |

Address: Rm. 108, Guanghua Building 1, Career Development Center, Guanghua School of Management, Peking University No.5 Yiheyuan Road, Haidian District, Beijing, 100871, China

Website: cdc.gsm.pku.edu.cn



微信公众号